## **Veracross Integration Guide**

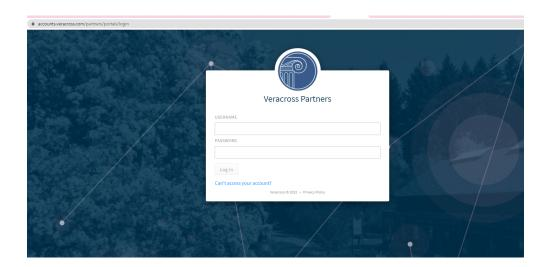
May 2022



## **Veracross Integration Guide**

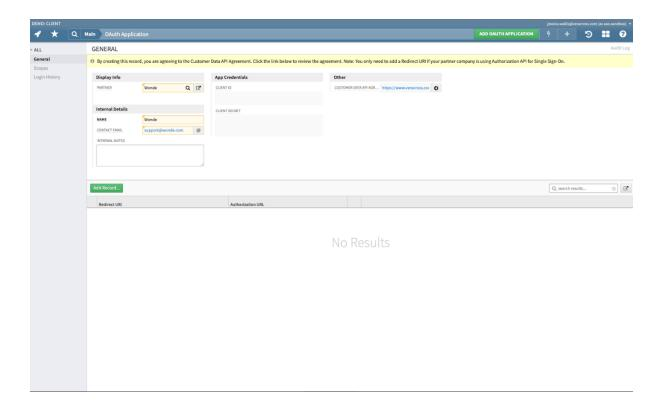
A third party application used by your school uses Wonde to access school data from a number of SIS providers such as Veracross. As your school is yet to have the integration setup with Wonde the following steps need to be completed.

1. Log in to the Veracross Partner Portal.

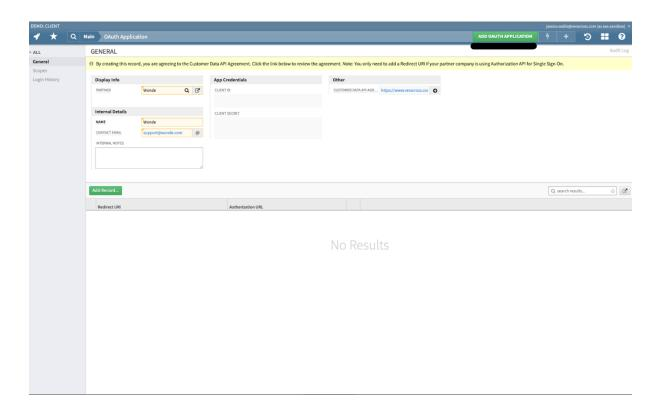


- 2. Beginning on the **Identity & Access Management** homepage, click the "Add Integration Partner". Under the Integration heading on the General page, click "Start Integration".
  - Please note: the version required to complete the integration is Version 3.
- 3. On the next screen, you will see the; "Display Info", "Internal Details" and "App Credentials" section.



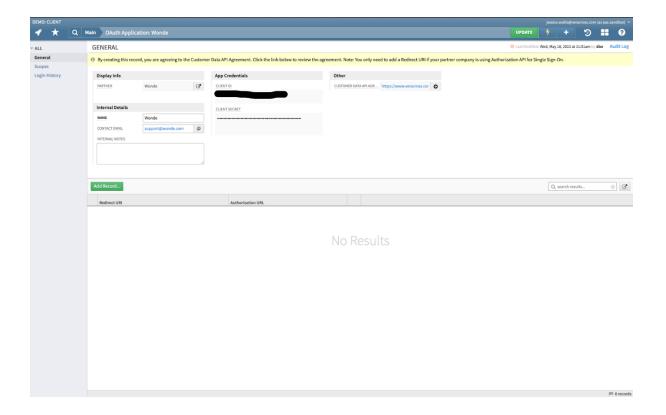


4. Press the green "Add OAUTH Application" button at the top of the screen, this will generate a Client ID and Client Secret.

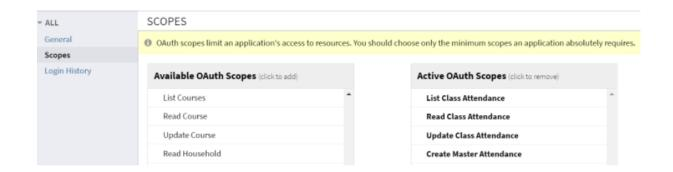


5. Click on the "Scopes" heading to the left of the screen.





6. On the "**Available OAuth Scopes**" headings, please ensure the following scopes are selected. Once complete, press "Update" to update these scopes.



- 7. Please send the following credentials: Client ID, Client Secret and School Route with your School Name, DfE number and Postcode to <a href="mailto:support@wonde.com">support@wonde.com</a> or give us a call on 01638 438094.
- 8. The Wonde team will then complete the process and confirm the connection is working successfully.



The below permissions that would cover all applications that use Wonde for integration are as follows.

academics.enrollments:list academics.enrollments:read classes:list classes:read contact\_info:list contact\_info:read courses:list courses:read households:read master\_attendance:list master\_attendance:read parents:list parents:read people.relationships:list staff\_faculty:list staff\_faculty:read students:list students:read Admission.applicants:list

If you have any questions, contact our support team by calling 01638 438094 or email support@wonde.com.

