Edval 10 Sync Integration Guide

December 2023



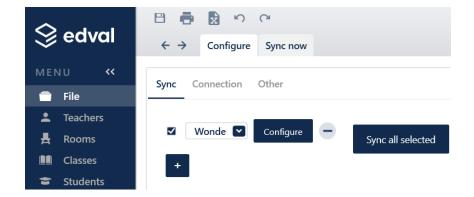
Syncing Edval classes to Wonde

Configuring Edval 10

Please note: This will require you to be on at least version of Edval version 10. We also recommend you make a backup copy of your timetable file (.etz file) before performing the sync.

If you are on a previous version of Edval, please update from the **Settings > Updates** screen.

- 1. Go to File > Synchronise > Configure.
- 2. Click the plus and select "Wonde" from the dropdown.





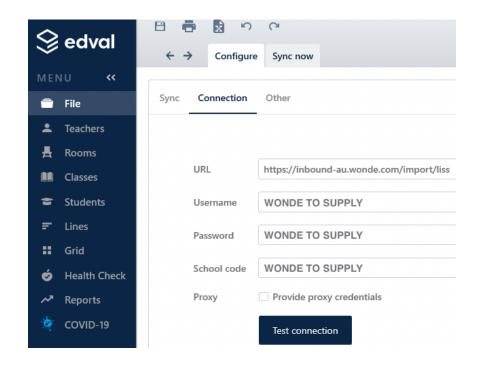
3. Go to the 'Connection' sub-tab. Input the below details:

• URL: https://inbound-au.wonde.com/import/liss

• Username: Wonde to supply

• Password: Wonde to supply

• School Code: Wonde to supply



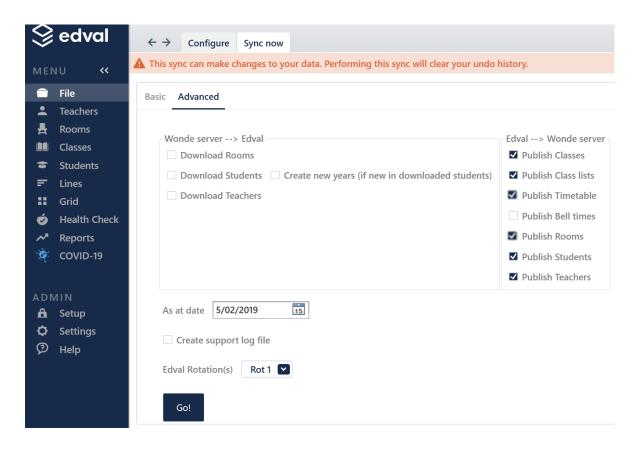


Syncing in Edval 10

Advanced Sync

To perform a Advanced sync:

- 1. Go to File > Synchronise > Sync Now
- 2. Ensure "Wonde" is selected from the dropdown in the top-right corner
- 3. Go to the 'Advanced' sub-tab
- 4. Select the following Publish options:
 - a. Publish Classes
 - b. Publish Class lists
 - c. Publish Timetable
 - d. Publish Rooms
 - e. Publish Students
 - f. Publish Teachers
- 5. Check the rotation is correct
- 6. Click 'Go!' to start the sync
- 7. Once the sync has completed please run it a second time for Wonde to match students and teachers to their respective classes



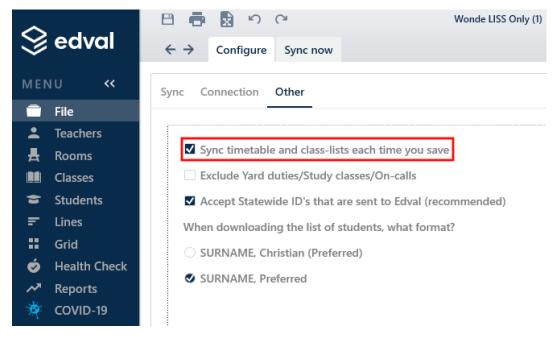


Troubleshooting

If you are having issues. Please check the "Create support log file" option and provide the debug.txt (located in the same folder as your .etz file) to Wonde.

Setting up the Edval Sync to Run Automatically:

- Ensure that the Wonde Sync is selected from the dropdown and Go to File > Synchronise > Configure > Other
- Enable the checkbox option 'Sync timetable and class-lists each time you save' as pictured below;



3. With this option enabled Edval will perform a sync to Wonde whenever changes are saved, removing the need to manually run the sync



Please notify Wonde's Integrations team at support@wonde.com for us to test that the sync has been successful & confirm for you that the connection is good to go.

If you require any Edval support, please contact:

Support

support@edval.education

If you have any questions, contact our support team by calling 1800 064 506 (Australia), 04 488 1558 (New Zealand), or email support@wonde.com.

